Project HELP! Notification of the result of mentor application etc.

2023 Autumn and Winter Term

We will inform you of the result of your application from October 11<sup>th</sup> (Wed) – 13<sup>th</sup> (Fri) via e-mail.

When you have been selected as a mentor, you need to do [1] & [2] below, so please prepare for them right after you submit the application form.

[1] Log-in and input of your information on "MEnTOR" system

**Due date: October 17 (Tue)** 

In parallel with the notice of the result, your account will be made. An auto-mail will be sent to your e-mail address mentioned on your application form with URL for activation and URL for log-in.

## What to do for preparation:

Make sure that you can receive e-mails from "no-reply@ciee.osaka-u.ac.jp".

For further information, see the file "MEnTOR system induction sheet" on the next page.

[2] Attendance to the orientation and mentor training

Confirm your attendance by sending an e-mail to projecthelp@ciee.osaka-u.ac.jp (Project HELP! administrative staff) by October 17 (Tue)

Date: October 21th (Sat) 9:00-17:30

## What to do for preparation:


- Keep the day open for the orientation and mentor training.

You will find further information of the orientation and the mentor training in the end of this document.

## Project HELP! MEnTOR system induction sheet

Welcome to MEnTOR system, designed for this project. You will soon be able to access and log in the system with: https://www.osaka-u.sys.projecthelp.jp

You can switch the languages (Japanese/English) here.

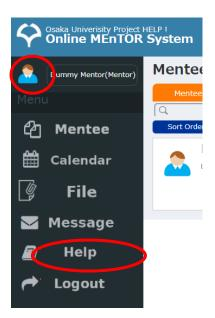


If any problems with the system occur, send an e-mail to: osakau\_webmaster@projecthelp.jp (Project HELP! system staff)

1. An auto-mail from no-reply@ciee.osaka-u.ac.jp will be sent to you latest by **October 13**(FRI). If you do not receive the auto-mail, please check your mailbox for junk e-mails first and then contact us (projecthelp@ciee.osaka-u.ac.jp) ASAP.

Your account will be activated automatically, so you can just log in the system. Please log in the system by using your e-mail address and the password that you can find in the auto-mail.

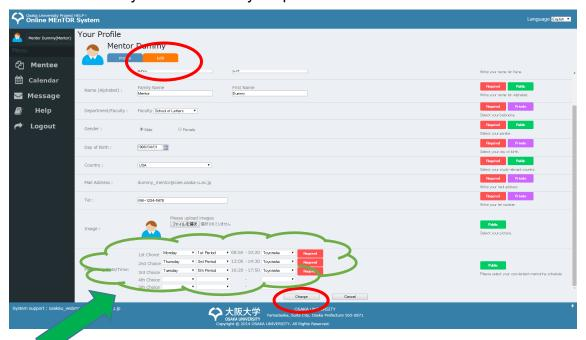
2. Check and edit your profile by October 17 (TUE).



To go to your profile page, click the icon on the upper left first.

A manual for this system will appear by clicking "Help" on the sidebar.

Click "Edit" tab if you want to edit your profile.



"Mentoring Date/Time and Place" cells have been already filled in according to what you declared in your application form. Please do not change here.

To save what you have edited, click "Change" button.

## Project HELP! Orientation and Mentor Training Course

- Date: October 21 (Sat), Morning and Afternoon
- ■Venue: Convention Center, Suita Campus
- ■What to bring: your student ID, your timetable scheduling for lectures at Osaka University and writing materials
- \* Participation in the orientation and the mentor training is mandatory.
- \*No. 2 of the map below.
- \* The Inter-Campus Shuttle Bus is NOT AVAIRABLE on that day.
- \* If you have calendar of your faculty events (Gakunenreki), please take it with you, too.

